

... wie im Original

Specialist in Model Landscaping

# New Items 2024



3 D Master Figures



Palm Trees



'Milchpilz'



micro-motion Knights Tournament



Easy-Track Railway Route Kit 'Albula Railway'



## Around the World - At Home Anywhere

HO, TT and N Figures





This year, we're sending our NOCH Figures on a great journey, because our focus theme for 2024 is 'Around the World – At Home Anywhere'. Let our new items inspire you to create great new

Already available at your local dealer.







45046 Sailors

36046 Sailors



15047 Maritime Search and Rescue



15078 Mounted Police

45078 Mounted Police

36078 Mounted Police



15079 Special Task Force

45079 Special Task Force

36079 Special Task Force

NEW



15216 Farewell

NEW

NEW NEW



15223 Passengers

45223 Passengers

NEW

NEW

36223 Passengers



15247

Backpackers and Hitchhikers

45247 Backpackers and

Backpackers and Hitchhikers

NEW NEW

NEW

HO 15473 Tourists

45473 Tourists

36473 Tourists

NEW

NEW























Our new 'Aliens' are a little gimmick for your model landscape.
They're a perfect fit with the UFO Crash (ref. 60765) new item presented in 2023 but can also be combined with other NOCH Figures Sets such as the Special Task Force (SEK) previously shown.

Expected release: March 2024



## **HO Themed Figures Sets**



The Themed Figures Sets have been an integral element of the NOCH range for years. Thanks to the lovingly designed figures with lots of matching accessories, decorating your model landscape will go perfectly.

Expected release: October 2024



#### Themed Figures Set 'Buffet'

Mmm, that smells good! Who doesn't love beautifully presented, tasty buffets? A buffet is always an unmistakeable sign that something special is going on. And there are lots of occasions for opulent buffets: whether it's a holiday, anniversary celebration, work do, milestone birthday or ceremonial reopening, a buffet is part of it!

Our three lovingly designed scenes cover the entire spectrum of delicacies on a buffet, from starters to main courses and desserts. Naturally, the appropriate figures are included, from chefs to waiters and feasting patrons. Tuck in!



16275 Themed Figures Set 'Buffet'

Contents: 4 patrons, 2 waiters, 2 buffet tables, 1 buffet counter



NEW



16276 Themed Figures Set 'Buffet'

Contents: 3 patrons, 2 chefs, 2 buffet tables, 1 buffet trolley, 2 bar tables





16277 Themed Figures Set 'Buffet'

Contents: 4 patrons, 2 waiters, 2 buffet tables, 1 buffet trolley, 2 bar tables











#### Themed Figures Set 'Flea Market'

There's something here to suit every taste, from antique furniture to vintage clothes and used toys. The variety of products on offer makes flea markets a paradise for bargain hunters and collectors. The people who visit flea markets are as diverse as the products. Young people seeking unique fashion statements, older people looking for memorabilia from bygone days, or families wanting to complete their household – everyone is full of enthusiasm for it.

Our three lovingly handpainted scenes depict this hustle and bustle in a model. Sellers offer for sale antiques, second-hand textiles and used toys, while customers and passersby look on excitedly.



НО

16280 Themed Figures Set 'Flea Market'

Contents: 4 customers, 1 seller, 1 table with antiques, 1 blanket with antiques





но

16281 Themed Figures Set 'Flea Market'

Contents: 4 customers, 1 sitting seller, 1 large table with textiles and shoes, 3 small tables with textiles and shoes







16282 Themed Figures Set 'Flea Market'

Contents: 1 mother with buggy and giant teddy bear, 1 customer, 2 children, 1 seller, 2 large blankets with toys



#### Post-Haste!

#### Themed Figures Set 'Post Netherlands'

It's not just since the online shopping excesses during the corona pandemic that we have realised how important the boys and girls from the postal service are to us. They deliver letters and parcels safely to their recipients in all kinds of weather. Could there even be a NOCH product inside?







**16264** Themed Figures Set 'Post Netherlands', Contents: 1 postman, 3 parcel couriers, 1 postman on a bicycle, 1 postal trolley, 2 postman trolleys, 1 bicycle, 1 cargo bike,

1 platform trolley, 2 different postboxes Expected release: March 2024





16265 Themed Figures Set 'Post', Contents: 1 postman, 3 parcel couriers, 1 postman on a bicycle, 1 postal trolley, 2 postman trolleys, 1 bicycle, 1 cargo bike, 1 platform trolley, 2 different postboxes Already available at your local dealer.

## 'Alle Jahre wieder ...'

#### Figures Advent Calendar for HO, TT and N Gauge

As the proverb says, anticipation is half the pleasure. A NOCH Figures Advent Calendar will be available again in 2024. You can look forward to a new model figure every day before Christmas.

The Advent Calendar is the ideal gift for any railway modeller.

Expected release: September 2024

Note: the Figures Advent Calendar contains no winter or Christmas figures.

15997 HO Gauge Figures Advent Calendar Contents: 24 figures



45997 TT Gauge Figures Advent Calendar Contents: 24 figures



36997 N Gauge Figures Advent Calendar Contents: 24 figures



Our new Figures Advent Calendar will be released in September 2024!


















## No Time for Hobbies? We've Got the Solution!

**Decorative Advent Calendar** 'Right & Left Along the Tracks'







The 'peaceful' lead-up to Christmas is usually quite challenging: far too much work and far too little time for the nice things in life? We

know all about that! So that your favourite hobby doesn't fall short of expectations at Advent, and you get to experience a bit of joy crafting, we've devised the NOCH Decorative Advent Calendar for you.

You can use the contents to add a little something to your model railway layout every day during Advent. They have been chosen so that the little accessories and figures are suitable for every layout. And once the 24 doors have been opened, the really meaningful part of the holiday season can begin, with plenty of time for the nicest hobby in the world.

Expected release: September 2024

65592 Decorative Advent Calendar 'Right & Left Along the Tracks'





## **Charming Little Scenes**

#### Tiny-Scenes



The Tiny-Scenes are charming little scenes that will fill any model landscape with life. Despite being elaborately handpainted, the 32 Tiny-Scenes are very attractively priced. You are sure to find lots of places in your model landscape that you can liven up with the Tiny-Scenes.

The Tiny-Scenes are available exclusively from participating NOCH dealers from October 2024. From September 2024, you can find out which dealers are participating on our website, www.noch.com. Expected release: October 2024











'Fruit Stall'

16501 Tiny-Scenes



NEW



16504 Tiny-Scenes 'Ice Cream Van'



16502 Tiny-Scenes 'Flower Stall'



NEW



16505 Tiny-Scenes 'Hotdog Van'





16508 Tiny-Scenes



'Fish Stall'

16506 Tiny-Scenes 'Coffee Stall'

16503 Tiny-Scenes



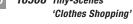






NEW

NEW







# Individual Figures in 3D Colour Printing

3D Master Figures for H0 Gauge

3D

It's a great innovation: these lovingly designed H0 figures are printed in full colour. Unprecedented design possibilities such as colour gradients and colour patterns (stripes, checks, etc.) arise from this

fantastic new technology. Take a close look at the 3D Master Figures and discover their fascinating colourful details.

Expected release: April 2024













10405 Lady in Red Dress



NEW

NEW

HO 10406 Lady in Yellow Dress







HO 10410 Cellist





HO 10411 Trumpeter



10412 Saxophonist







10413 Multi-Instrumentalist





HO 10414 Harlequin



NEW




HO 10415 Painter with Model and Easel











HO 10804 Death



## 3D Colour Printing - The Innovation

#### 3D Master Figures for N and Z Gauge



We first introduced colour-printed figures for N and Z gauge in 2023. Striped shirts, dresses with colourful prints and super-realistic uniforms can be realised in model form thanks to this innovative technology. We were very pleased that our 3D Master Figures were so well received by you and are continuing to expand our range. Expected release: October 2024





35060 Warehousemen

44502 Warehousemen

NEW

35100 Hunters and Lumberjacks

44503 Hunters and Lumberjacks

NEW NEW



35310 Passengers

44522 Passengers

NEW



35440 Wedding



35450 Ladies of the Night

35600 Farmers

44504 Farmers

NEW NEW



35730 Forest Animals

44543 Forest Animals

NEW

35740 Sheep and Shepherd

44544 Sheep and Shepherd

NEW NEW



35830 Cyclists

44532 Cyclists

35840 Anglers NEW

**44533** Anglers

## 3D Colour Printing for Z-Gauge Roads

#### 3D Master Vehicles for Z Gauge



Thanks to innovative, full-colour 3D printing, a splash of colour is now coming to Z-gauge roads! The new 3D Master Vehicles Sets each contain two vehicles in two different colours. **Expected release:** October 2024











## A Highlight for N-Gauge Modellers: Themed Worlds in 3D Colour Printing

#### Themed Figures Sets for N Gauge

3D colour-printed model railway figures offer unprecedented attention to detail and realism. We presented eight of these highly innovative

models in 2023. We will show you ten new, high-quality models on page 12 of this brochure. The new, colour-printed themed worlds for N gauge go the extra mile: these delicate and extremely realistically designed figures come with matching accessories, which are colour-printed, naturally. This is how great scenes can be realised in N gauge.

Expected release: October 2024





35900 Themed Figures Set 'Rail Depot'

Contents: 6 figures, 4 mobile jacks, 1 shelf with oil drums, 1 oil drum with pump, 1 tool trolley





35901 Themed Figures Set 'Track Construction'

Contents: 6 workers, including 1 worker with a universal electric screwdriver, 4 sleepers, 2 cable drums, 2 oil drums, 1 stepladder, 1 safety siren, 1 crucible of thermite welding





35902 Themed Figures Set 'Workshop'

Contents: 6 figures, 1 stacking plate with tools, 1 tool wall, 1 workbench, 1 desk, 1 shelf, 1 organiser, 1 tool trolley, 1 locker

NEW

The three 3D Master Figures Sets pictured here fit perfectly with the 3D Master Themed Worlds shown above.



G





HC

TT

N

Z



## Germany's Most Popular Hedge

#### Thuja Hedge for HO, TT and N Gauge

Almost everyone is familiar with evergreen thuja trees and shrubs. As a hedge, the thuja, also called the tree of life, lines countless gardens and parks. As a solitary plant, the thuja is imposing, as it can grow to well over 20 metres high.

Expected release: April 2024





## Variety for Your Model Garden

#### Ornamental Bushes for HO, TT and N Gauge

Large and small bushes and shrubs can be found everywhere. Gardens, parks, terraces and even balconies are decorated with and shaded by shrubs. The Ornamental Bushes bring variety and diversity to your model landscape.



Expected release: April 2024







**21546** Ornamental Bushes, 12 pieces
Height: 4 cm – 5 cm





## Off to the South!

#### Palm Trees for HO, TT and N Gauge

The impressive 'Palm Trees' are true modelling works of art: the filigree palm leaves are laser-cut, and the trunks are 3D printed. The very high-quality, handcrafted trees are suitable for decorating gardens, terraces, squares, parks, cafés and open-air restaurants — and for realistically designing wonderful sand beaches, too, of course. In addition, the Palm Trees perfectly complement the micro-motion Scene 'Palm Trees with Hammock'.

Expected release: April 2024





## Handmade for the Highest Quality Standards!

#### Master Trees

We are setting a new quality standard with the Master Trees series. Each wire tree blank is assembled by hand from up to 40 individual wires. The thick trunk is twisted from all of the wires; thick branches are created from a bundle of wires; thin branches and the finest ramifications from just a few wires.

A major advantage of these wire tree blanks is that they can easily be brought into shape later by bending them.

The tree skeleton is naturally coloured and flocked with different materials depending on the species of tree. Of course, we make sure that, just like in nature, only slender branches bear foliage, while the stronger branches and trunk are not flocked.

The result is a super realistic tree. Due to the very elaborate manual work involved, every Master Tree is unique, which gives your modelling project a customised quality.

Already available at your local dealer.

#### Note:

Master Trees are not only ideal for railway modellers working with all gauges but also for designing bases, dioramas and landscapes.

The sizes are interesting for 1:35, 1:48 and 1:72 military modelling scales, for example. Car modellers for scales 1:24, 1:32 and 1:45 are also sure to find the suitable tree.

To learn whether the relevant tree is suitable for your purposes, you can consult the table on the packaging or the product page on the website at www.noch.com.



**20145** Apple Tree 8 cm high



**20110 Oak** 15 cm high



**20100** Ash Tree 20 cm high



**20115** Weeping Willow 15 cm high



20120 Silver Birch Tree 18 cm high



**20125 Downy Birch Tree** 21 cm high

G





HO

TT

N


Z



**20130 Poplar** 18 cm high



**20105 Chestnut Tree** 19 cm high



**20150** Copper Beech 15 cm high



**20190** Spruce Tree 19 cm high



**20140** Pine Tree 15 cm high



**20141** Pine Tree 18 cm high



**20191** Spruce Tree 22 cm high



20192 Spruce Tree 25 cm high



Info Tip:

Master Trees are made of twisted white wire.

You can therefore also change the shape of the finished tree afterwards.



## We've Seen the Light!

#### micro-rooms

Interior lighting for buildings has been around for a long time and is certainly nothing special. But the new NOCH micro-rooms are! In a development process that lasted almost a year, we combined our modellers' best ideas to give you great new options for designing the lighting in your model buildings.

Until now, individual light bases or neutral light boxes for individual windows were common. The NOCH micro-room System, on the other hand, is based on cardboard light rooms of different sizes, which can be decorated with the enclosed decorative sheets. Equipped with a floor, wallpaper, etc., they're ideal for decorating with NOCH furniture and figures. The LEDs are affixed at the top of the light room. Assisted by the enclosed diffuser film, light from the LED is realistically distributed throughout the room. If you want, hang up a pair of curtains and you'll have another highlight in your model world! Design lovely details with NOCH products, from everyday scenes at the kitchen table to a passionate night of lovemaking in the bedroom!

The LEDs are available in cool or warm white and in single or double versions. They can be connected to a 16 V model railway transformer and are suitable for AC and DC. Thanks to the technology built into the mini circuit board, you can connect it directly without additional series resistors. Guaranteed to be free of flickering!

The LED circuit boards measure  $0.7\,\mathrm{cm} \times 1.8\,\mathrm{cm}$  and are thus suitable for home lighting systems and light boxes by other manufacturers such as Viessmann®.

Expected release: April 2024

#### **Product Highlights:**

- single and double LEDs
- · cool white and warm white LEDs
- · particularly good value
- flicker-free & long-lasting
- no additional series resistor necessary
- · can be connected directly to 16 V transformer
- suitable for AC and DC
- fit other manufacturers' lighting systems,
   e.g. Viessmann®



Video-Clip

















51250 micro-rooms LED Building Lighting Kit Starter Set with 4 LEDs + 8 Interiors

Contents: 4 LED lights for building interior\*:

1 x single LED, cool white; 1 x single LED, warm white

1 x double LED, cool white; 1 x double LED, warm white

1 diffuser film, 5 cm x 5 cm sheet

7 decorative sheets with doors, wallpaper, curtains and lots of decorative elements

8 micro-rooms building interiors\*:

2 x type A: 3.5 cm x 1.5 cm, 2.8 cm deep

2 x type B: 3.5 cm x 3.0 cm, 2.8 cm deep

2 x type C: 4.6 - 8.7 cm x 1.5 cm, 2.8 cm deep

2 x type D: 4.6 - 8.7 cm x 3.0 cm, 2.8 cm deep

1 set of detailed instructions

\*One of each LED type is included in the set to try out. Up to 4 light rooms can be equipped with these. You can also obtain other LEDs sorted by type for your individual needs from NOCH.



Craft Tip: micro-rooms



The cardboard micro-rooms are folded and glued together to form a light box. NOCH Laser-Cut Adhesive (ref. 61104) is ideal for this.



Floors, wallpaper and decorations are cut out and glued into the room. Then place NOCH figures and furniture in the lighted room.



The desired LED is affixed.

Depending on your needs, cool or
warm white and single or double
versions are available.



The finished micro-rooms is glued behind the window in the wall of the building. The LED can be connected directly to a 16 V transformer without an additional series resistor.



51270 micro-rooms Single LED cool white

Lighting for Building Interior 4 pieces

51271 micro-rooms Single LED cool white

Lighting for Building Interior 8 pieces



51275 micro-rooms Single LED warm white

Lighting for Building Interior 4 pieces

## 51276 micro-rooms Single LED warm white

Lighting for Building Interior 8 pieces



51280 micro-rooms Double LED cool white

Lighting for Building Interior 4 pieces

## 51281 micro-rooms Double LED cool white

Lighting for Building Interior 8 pieces



51285 micro-rooms Double LED warm white

Lighting for Building Interior 4 pieces

## 51286 micro-rooms Double LED warm white

Lighting for Building Interior 8 pieces



## **Endlessly Flexible & Creative!**

#### Hard Foam DIY Slabs

With these nice NOCH Hard Foam DIY Slabs, you can design walls, copings, barriers, roads, squares and much more. The DIY Slabs are made of NOCH Hard Foam and are easy to work with. They can be shaped quickly with a saw or a craft knife. Textures such as wall cracks or joints can be etched in with knives, files and cutting tools.

Hot glue is suitable for glueing. To refine the surface, it can be filled with NOCH Modelling Compound (ref. 60920) and dusted with NOCH Structured Powder (ref. 60822).

It is possible to paint over the slabs with NOCH Acrylic Paints and Acrylic Sprays without any problems. The DIY Slabs can be perfectly combined with various products from the NOCH Hard Foam Walls series.

Expected release: May 2024




**58301** Hard Foam DIY Slabs, 5 pieces Contents:

1 Slab  $35 \, \text{cm} \times 18 \, \text{cm}$ ,  $2 \, \text{cm}$  strong 2 Slabs  $35 \, \text{cm} \times 18 \, \text{cm}$ ,  $1.2 \, \text{cm}$  strong 2 Slabs  $35 \, \text{cm} \times 18 \, \text{cm}$ ,  $0.6 \, \text{cm}$  strong





Craft Tip: NOCH DIY Slabs



The DIY Slabs are simply cut into shape with a craft knife.



Hot glue is suitable for glueing.



Cracks, joints and textures can be etched in the material with knives and cutting tools.



The NOCH Acrylic Paints can be used to create an individual colour tone.







## New Material - New Possibilities!

#### Structured Powder

We always strive to make good things even better and have therefore further improved our Structured Powder for you.

NOCH Structured Powder is extremely fine to enable you to add texture to roads, squares, walls and other components. Using a shaker, the powder is sprinkled evenly over the surface coated with NOCH Grass Glue (ref. 61130). When the Grass Glue is dry, the surface is painted over with e.g. NOCH Structured Road Construction Paint (e.g. ref. 60825) or NOCH Acrylic Color (e.g. ref. 61196) and the area is sealed with it.

Our tried and tested Road Construction Set will also be delivered with the new material in future (new ref. 60821). **Expected release:** May 2024



60821 Starter Set
Road Construction
Contents:
Tub, 250 g Structured Powder
Bottle with 125 ml Grey Acrylic
Road Paint



**60822 Structured Powder** Contents: 500 g






Craft Tip: NOCH Structured Powder



The surface is coated with NOCH Grass Glue (ref. 61130).



The Structured Powder is sprinkled over the glue. This is very easy to do with roads and squares...



... but also with walls, ledges, etc. using the NOCH PROFI Shaker (ref. 08099).



Once the glue has dried, NOCH Structured Road Construction Paint (e.g. ref. 60825) is applied.



## A True Architectural Icon

#### The Famous 'Milchpilz' as a Model

The Milchpilz (lit. milk mushroom, a kiosk selling milk in the shape of a fly agaric mushroom) was conceived in the 1950s as an original kiosk by Wangen businessman Anton Waldner and built by his company, Waldner. Around 50 of these white spotted mascots were sold all over the world, with some of them still in use today; for instance, in Wangen, Lindau and Regensburg in Germany and Bregenz in Austria.

The Milk Mushroom is making a great comeback at the State Garden Show in Wangen im Allgäu: the architectural icon can be admired in several places within the garden show grounds.

The little 'Milk Mushroom' is a true-to-scale finished model for HO gauge that was produced using injection moulding techniques. In the large NOCH range, you'll find lots of matching figures and accessories for designing a beautiful model scene.

Expected release: March 2024










Base Area: 4 cm × 4 cm Roof Diameter:  $6 \, \text{cm} \times 6 \, \text{cm}$ Height: 5 cm











26.04.-06.10.2024



# Kunter bullet and the second s



Visit the State Garden Show and our Open Day!

With lots of great highlights such as a flea market, children's crafts, handicraft demonstrations and factory tours.



🔘 Graphic Landesgartenschau Wangen im Allgäu 2024

## Two Knights, One Princess: An Old Story That Still Fascinates!

micro-motion Knights' Tournament HO









The red knight has asked for the princess' hand in marriage, but the blue knight is completely opposed. And just as knights

did in the time before gender equality, he challenges him to a duel! What is the king to do? He forlornly watches the jousting, keeping his fingers crossed for his favourite.

Powered by the micro-motion drive, the two knights on horseback move realistically towards each other in the tournament arena in each round so as to then position themselves again for the next round.

The Tournament Arena, the Gate with Box and the Stand are designed as a laser-cut kit. The electronics for the movement are ready for installation and can be connected to a standard 16 V model railway transformer. Suitable for AC and DC. Nine highly detailed, colour-printed figures are included for decoration.

The model is limited to 1000 copies. A numbered certificate, detailed instructions and special Laser-Cut Adhesive are included.

Expected release: November 2024

**Note:** on the following pages, you'll find the Themed Set 'Mediaeval Market', the Stand and other Laser-Cut minis you can use to design a contemporary mediaeval market around the tournament. After all, jousts are still real crowd pullers today and can be realistically integrated into your model landscape.




#### 66828 micro-motion Knights' Tournament





- · Laser-Cut Kit 'Tournament Arena', Gate with Box, Grandstand, 2 tents
- · 9 exclusive, colour-printed figures, two of them on horseback for use in the tournament arena
- $\cdot \ \textit{micro-motion drive}$
- · Numbered certificate
- · Detailed instructions
- · Special Laser-Cut Adhesive

















Gate with Box:  $21 \, \text{cm} \times 41 \, \text{cm}$ ,  $11.5 \, \text{cm}$  high



Stand:  $13.4 \, \text{cm} \times 6.9 \, \text{cm}$ ,  $4.4 \, \text{cm}$  high



Tournament Area:  $38\,\mathrm{cm}\times15\,\mathrm{cm},\,4\,\mathrm{cm}$  high Installation Depth:  $4\,\mathrm{cm}$ 



## Come Closer, Come Over Here!

#### Themed Set 'Mediaeval Market' HO







With the Themed Set 'Mediaeval Market', you can create another attraction fitting with the jousts

for young and old. Traders offer customers goods at their stalls. The stalls are designed as laser-cut kits and can be assembled with the special Laser-Cut Adhesive supplied. Two handpainted figures and accessories are included for decoration.

Expected release: November 2024



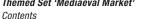




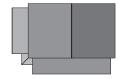




65618 Themed Set 'Mediaeval Market'



- · 2 Laser-Cut Kits 'Sales Stall'
- · 2 Figures 'Salesman'
- · 7 Accessories 'Iron and Leather Goods'
- · Special Laser-Cut Adhesive



6 cm× 4.1 cm, 3.5 cm high

## There's Plenty to See Here! Stand HO





The little 'Stand' is an ideal addition to the Knights' Tournament (ref. 66828) and many other events. Bicycle races, football matches

and other sporting events can be watched comfortably from the stands with the appropriate NOCH Figures. The suitable Laser-Cut Adhesive is included in the kit.

Expected release: November 2024











 $13.4\,\mathrm{cm} \times 6.9\,\mathrm{cm},\,4.4\,\mathrm{cm}$  high









#### Laser-Cut minis





The Laser-Cut minis were invented and introduced by NOCH with little filigree laser-cut plants 15 years ago. They have since become an indispensable part of the

NOCH range. Often imitated but never equalled, the originals from NOCH bring great joy to your home on a small scale!



#### Expected release:

ref. 14105, 14609, 14315, 14615: September 2024 ref. 14383, 14384: November 2024





14609 Flower Island

NEW 2 pieces (without plants) each  $2.4\,\mathrm{cm} \times 1.8\,\mathrm{cm},\,0.4\,\mathrm{cm}$  high



 $13.8\,\mathrm{cm} \times 4.6\,\mathrm{cm},\,2.6\,\mathrm{cm}$  high













## Over 100 Years of 'Contemporary Building and Living'



Bauhaus Show Home 'Haus am Horn' HO





The 'Haus am Horn' was planned in 1923 on the occasion of the first Bauhaus Exhibition in Weimar and was built in just a few months. The design by Bauhaus master Georg

Muche was revolutionary. The latest building materials and findings from research and teaching at the Weimar school were consistently used in construction. It is the first and only piece of architecture that the Bauhaus school realised in Weimar.

With the 'Haus am Horn', various Bauhaus workshops illustrated how they imagined contemporary living. All rooms are positioned around the inner central living space, which is provided with daylight via a skylight. One special feature of the floor plan is the clear allocation of the rooms according to their actual functions. Instead of a large kitchen-cum-livingroom, for example, the kitchen was only intended to be used for preparing food whereas the dining room was only for eating. The house had several smaller but clearly structured rooms that were complemented by the latest technology, such as central heating in the basement and gaspowered water heaters in the bathroom and kitchen. Modern household appliances such as a gas cooker, vacuum cleaner and coffee machine aimed to lighten a housewife's workload to give her more time for intellectual activities. The lack of additional rooms for domestic staff is therefore also consistent: a family of three or four had to look after itself. The 'Haus am Horn' show home thus reflects the concept of a changed social reality. It is therefore unsurprising that the building caused controversy amongst the press and critics when the exhibition opened.

The architectural office of Walter Gropius, founder and first director of Bauhaus, took over the work to be performed. Marcel Breuer, a student of Bauhaus in Weimar who was then largely unknown, designed his first pieces of furniture for the interior spaces, including a dressing table for the lady of the house - his journeyman's piece.

Beyond the turmoil of the 1930s and 1940s, the 'Haus am Horn' continues to polarise people to this day. For proponents of Bauhaus and its design principles, its simplicity and functionality make it an elegant and timeless building that foresaw social developments and pointed out architectural solutions over 100 years ago: a true icon of architecture that was declared a UNESCO World Heritage Site in 1996.

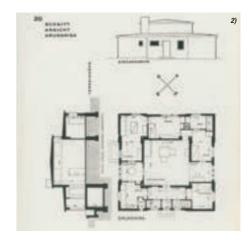
The NOCH Laser-Cut Kit has been realised in the exact architectural scale of 1:100 and is therefore ideal for use in H0 gauge. The kit is precisely laser-cut from card. No unnecessary plastic is used in the packaging. Instructions and the appropriate special Laser-Cut Adhesive are included. Expected release: June 2024





NOCH ... Just like the original! The prototype for the laser-cut kit is located in Weimar.









The central roof can be removed, affording a view of the interior layout, which is also faithfully reproduced.

# bauhaus-archiv gmbh

The model was developed together with the Bauhaus Archive in Berlin and shows the status of the building during the Bauhaus Exhibition of 1923. The Bauhaus emblem guarantees that it's an official Bauhaus model.

66680 Bauhaus Show Home

'Haus am Horn'

17.7 cm × 17.7 cm, 6.8 cm high

#### Info Tip:

If you would like to find out more about the 'Haus am Horn' and its history or even visit the original building, we recommend the websites

Klassik Stiftung Weimar www.klassik-stiftung.de/haus-am-horn

and Bauhaus Archive / Museum for Design www.bauhaus.de (in German only)

<sup>1)</sup> Photo: Bauhaus Archive Berlin, © for Muche: Bauhaus Archive Berlin; Berlin State Image Office: Brandenburg State Office for Monument Preservation; Breuer: unknown. 2) Photo: Bauhaus Archive Berlin, © Bauhaus Archive Berlin 3) Photo: Klassik Stiftung Weimar, © Thomas Müller



## Around the World – In the Middle of Switzerland!

#### World Heritage Site of the Albula Railway HO and N

The Albula Railway, which connects Thusis with St Moritz in Switzerland, is internationally known and loved far beyond Switzerland's borders. The route, which is 60 kilometres long, leads over 144 bridges and through 42 tunnels and galleries. The divine mountain panorama goes a step further to make the narrow-gauge route one of the most spectacular in the world. The route was declared a UNESCO World Heritage Site in 2008.

Bergün station is at the entrance to one of the most exciting parts of the route in the direction of Filisur. Today, the building houses the Albula Railway Museum.

The Laser-Cut Model Kit is lasered from high-grade card and supplemented by 3D printed parts. As well as instructions for assembly, suitable special Laser-Cut Adhesive is included.

#### Expected release:

ref. 63005: April 2024 ref. 66005: September 2024



The photo shows the prototype in Bergün.

Gauge HO: 62 cm × 12.6 cm, 9 cm high Gauge N: 33.7 cm × 7 cm, 5 cm high





66005 'Bergün' Station



63005 'Bergün' Station









TT

N

Z





The photo shows the prototype in Bergün.



13.9 cm × 8.4 cm, 6.6 cm high



63025 'Bergün' Locomotive Shed



## A Railway That Operates Just Like the Original!

#### 'Bergün' Locomotive Shed N

In real life, the Bergün two-stall engine shed is located directly at the station of the same name. There is space for two locomotives in the shed. The model gates can be shown open or closed.

The Laser-Cut Model Kit is lasered from high-grade card and supplemented by 3D printed parts. As well as instructions for assembly, suitable special Laser-Cut Adhesive is included.

Expected release: April 2024





## Across Rivers and Roads ...

#### Albula Railway's Brombenz Viaduct

The railway bridge known as the 'Brombenz Viaduct' or the 'Landwasser Viaduct in the trains' is located on the route between Davos Monstein and Davos


Wiesen. It is one of the Albula Railway's most striking structures and came into being between 1908 and 1909. With a length of over 40 metres, it spans the Landwasser River and a road at a height of over 20 metres.

The Laser-Cut Kit is made from high-grade card and, in addition to detailed instructions, also contains suitable special Laser-Cut Adhesive.

Expected release: April 2024




... Just like the original! Brombenz Viaduct in Grisons.

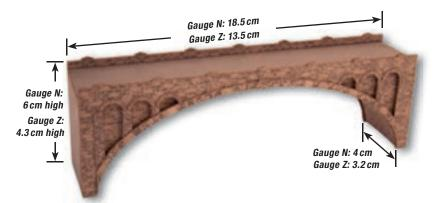


62832 Brombenz Viaduct

Dimensions:  $18.6\,\mathrm{cm} \times 3.8\,\mathrm{cm},\,8.6\,\mathrm{cm}$  high







#### 62831 Stone Arch Bridge Dimensions:

NEW  $18.5\,\mathrm{cm} \times 4\,\mathrm{cm},\,6\,\mathrm{cm}$  high

44380 Stone Arch Bridge Dimensions:



 $13.5\,\mathrm{cm} \times 3.2\,\mathrm{cm},\ 4.3\,\mathrm{cm}$  high

## ... Gorges and Valleys with **Bridges by NOCH!**

Stone Arch Bridge

The beautiful Stone Arch Bridge's compact design The beautiful Stone Arch Bridge's compact design means it blends in with many setup requirements on your model railway layout. The bridge is single-track and can be used for both rail and road traffic. The width of the lane is equivalent to a narrow road, as is often found in the Alps to this day.

The Laser-Cut Kit is made from high-grade card and, in addition to detailed instructions, also contains suitable special Laser-Cut Adhesive.

Expected release: April 2024

# Where a Railway Modeller's Dreams Come True!

## N NOCH Easy-Track Railway Route Kit 'Albula Railway'

The floorspace of the 'Albula Railway' of at least  $200\,\mathrm{cm} \times 100\,\mathrm{cm}$  offers N-gauge fans a lot of room to implement a railway circuit with crossing rail traffic in 1:160 scale. The clever track plan offers the option to build a fiddle yard or a double-track bypass. A headshunt is provided in the goods yard. This small detail takes the railway modelling fun to a whole new level, because the locomotive of an incoming train can be hitched from the front to the rear and then pull the wagons out of the goods yard again — just like the original!

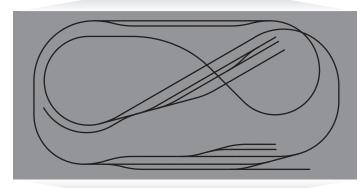
The very large station area is modelled on the track diagram of Bergün Station in Switzerland. With the Station 'Bergün' (ref. 63005), Engine Shed 'Bergün' (ref. 63025) and 'Brombenz Viaduct' (ref. 62832) kits that are available separately, particularly defining points of the Albula Railway can be perfectly reproduced in a model.

In the NOCH Guidebook Easy-Track 'Albula Railway' (ref. 71901, in German), we have shown you step by step (in text and pictures) how the layout is built. Each kit comes with a guidebook, but it can also be ordered separately at www.noch.com before starting the building project. **Expected release:** April 2024













71901 Guidebook Easy-Track 'Albula Railway' for N German, 100 pages





You'll find the complete product information for the new Railway Route Kit 'Albula Railway' on the following double page.





View side A






Florian Giwanski NOCH Developer and Modeller

The catalyst for this project was an old special issue about the Albula Railway from 1988, which examined the railway line between Landquart—Davos—Filisur. I quickly got the impression from the 2024 annual focus theme of 'Around the World' that I wanted to replicate that in a model. After some research, the choice ultimately fell on adopting the station area at Bergün prior to its renovation in 2013 as the centrepiece of this track plan in my favourite gauge, N. This is how the Easy-Track Railway Route Kit 'Albula Railway' was created. The project is ideally complemented by KATO UNITRACK tracks for N gauge and the RhB series with exciting locomotive and wagon models as well as the new NOCH Laser-Cut Kits.

My layout is built on a floorspace of 225 cm × 125 cm and its Swiss mountain landscape offers a great platform for KATO models. A special highlight is the separation of the floorspace by the backdrop located almost in the middle. As a result, the landscape merges into the vastness of the background and leaves room for countless beautiful, detailed views when you follow the rail traffic around the layout.

MIBA Special: 'The RhB as a Model'
The NOCH Guidebook Easy-Track
'Albula Railway' (ref. 71901) was
created in collaboration with the
specialist magazine MIBA. An issue
with identical content, 'The RhB as a
Model', will be published in German
as MIBA Special No. 146. You can
purchase it online at
www.miba.de/miba-spezial or from
your local dealer. The two publications
will be available from April 2024.



## The Name Says It All: Easy-Track Railway Route Kits by NOCH





As with every Easy-Track Kit, the Easy-Track Railway Route Kit 'Albula Railway' takes care of planning the track layout for you. It was particularly important to us to integrate gradients of a maximum of 2.9 % into the track plan for this large N-gauge layout. This ensures that even long train sets that can be accommodated on the layout can overcome height differences without any hassle. We recommend using KATO UNITRACK tracks as this system has uniquely large radii to offer. You can also find matching locos and wagons for use on the 'Albula Railway' in the KATO range.

Expected release: April 2024





Outer dimensions of constructed routes:  $199\,\mathrm{cm}\times99\,\mathrm{cm}$ 

Minimum floorspace required for assembly  $200\,\text{cm}\times100\,\text{cm}$ 



#### Contents:

· 1:1 plot track plan · 1 Guidebook Easy-Track 'Albula Railway for N Gauge', German · Track plans for KATO UNITRACK, Minitrix®, Fleischmann with ballast bed (piccolo) and Fleischmann without ballast bed · 62 pillars; maximum pillar height 12.7 cm, minimum pillar height 0.6 cm · 15 circle segments, 45°, 4 cm wide · 5 circle segments, 30°, 4 cm wide · 4 circle segments, 15°, 4 cm wide · 7 straight lane segments, 4 cm wide · 14 railway station modules · wood screws




**Azariah Mertens,** NOCH Developer and Modeller

On a floorspace of 210 cm × 115 cm, I have chosen classic model railway subjects and further emphasised them by consciously placing opposites in close proximity to each other. A huge mountain massif is built upon the double-track fiddle yard. Due to the combination, with a valley lowered to the bottommost level, through which a bridge crosses and at the bottom of which a hotel building stands, the rock faces appear even higher and mightier. In contrast, with the route and station area in front of it, the central track layout is imposing but not obtrusive. This consciously used 'gigantism' makes buildings, trains, figures and trees appear even more delicate, especially in the small N gauge. I paid

particular attention to giving the landscape a realistic design, e.g. by spraying the fir trees with black acrylic spray. Light and dark grass fibres were optically combined in the green areas to create realistic meadows and pastures. In this way, while observing and daydreaming, model and reality become blurred, and you catch yourself thinking about standing on a high mountain peak and looking at real little villages, trains and people in the valley, instead of in front of your own model railway layout in 1:160 scale in your hobby room.








# **Build Your Custom Model Railway Layout!**

# Easy-Track Individual

Often requested and now finally here: Easy-Track Individual

No matter whether you're developing your own layout plan or extending a well-known Easy-Track Railway Route kit, this system offers everything you'll need. Based on the Märklin®/Trix® C-Track, you'll find all the components you need to realise your model railway layout. And above all, it's quick and seamless, because the routes are precisely lasered and ready for immediate installation.

Due to our extensive pillar system, you are now lord of the inclines: whether it's a shallow incline for long trains or a steep incline for mountain railways, everything is possible with Easy-Track Individual. You can either fall back on the predefined sets or choose completely freely. Exactly what we said. It's highly 'individual'.



The Pillar Sets 'Bottom', 'Incline' and 'Top' have been colored blue, yellow and red in the illustration for better understanding.

# The Pillars - Total Flexibility

When defining the individual pillar parts, we reverted to the heights we already knew from the railway route kits. Easy-Track Individual is therefore familiar territory for Easy-Track experts. What's new is the height-adjustable Pillars (ref. 53943), which you can use to adjust the height of the routes from 80 mm to 138 mm to suit your individual needs. These pillars guarantee total flexibility for your custom building project.

If the Viaduct Connector (ref. 53910) cannot be used for structural reasons or because of the gradient, the new Connecting Element (ref. 53911) will help you to connect individual routes to one another in a stable manner.

Easy-Track Individual elements not only leave a lot of scope for designing a fascinating route, but above all, the sky's the limit when it comes to your imagination.

With our predefined Pillar Sets, we make it easy for you to start using the system. You can choose between 'Pillar Set, Bottom' (ref. 53940), 'Pillar Set, Incline' (ref. 53941) and 'Pillar Set, Top' (ref. 53942). This inherently consistent system not only offers the ideal clearance height of 8.7 cm but can also be conveniently connected using the incline set. You determine the incline yourself by selecting the distance between individual supports.

G

1

0

H

TT

N

Z

# The Pillar Range at a Glance



#### 53900 Easy-Track Base Plate 1 mm

NEW

Contents: 10 pieces, including mounting screws

Part number: 04101

Dimensions: 16 mm × 16 mm × 1 mm



# 53901 Easy-Track Base Plate, 4 mm



Contents: 10 pieces, including mounting screws

Part number: 04104

Dimensions: 16 mm × 16 mm × 4 mm



#### 53902 Easy-Track Pillar Element, 7.25 mm



Contents: 10 pieces Part number: 04207

Dimensions: 16 mm × 16 mm × 7.25 mm



#### 53903 Easy-Track Pillar Element, 9 mm



Contents: 10 pieces Part number: 04223

Dimensions:  $16 \text{ mm} \times 16 \text{ mm} \times 9 \text{ mm}$ 



### 53904 Easy-Track Pillar Element, 14.5 mm



Contents: 10 pieces Part number: 04220

Dimensions: 16 mm × 16 mm × 14.5 mm



#### 53905 Easy-Track Pillar Element, 29 mm



Contents: 10 pieces Part number: 04243

Dimensions: 16 mm × 16 mm × 29 mm



# 53910 Easy-Track Viaduct Connector



Contents: 10 pieces Part number: 04500

Dimensions: 30 mm × 30 mm × 8.5 mm



### 53911 Easy-Track Route Connecting Element



Contents: 10 pieces Part number: 04501

Dimensions: 30 mm × 80 mm × 2 mm



### 53906 Easy-Track Pillar Element, 43.5 mm Contents: 10 pieces



Part number: 04221

Dimensions:  $16 \text{ mm} \times 16 \text{ mm} \times 43.5 \text{ mm}$ 



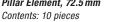
### 53907 Easy-Track Pillar Element, 58 mm Contents: 10 pieces



Part number: 04258 Dimensions: 16 mm × 16 mm × 58 mm



# Pillar Element, 72.5 mm



Part number: 04272



# 53940 Easy-Track Pillar Set, Bottom

Contents: 10 pillars consisting of:

- · 10 × 04104 (ref. 53901)
- · 10 × 04207 (ref. 53902)
- · 10 × 04221 (ref. 53906)
- · 10 × 04500 (ref. 53910) Including mounting screws Total pillar height: 63.25 mm



### 53942 Easy-Track Pillar Set, Top



- · 10 × 04104 (ref. 53901)
- · 10 × 04207 (ref. 53902)
- · 10 × 04258 (ref. 53907)
- · 10 × 04272 (ref. 53908)
- · 10 × 04500 (ref. 53910)

Including mounting screws Total pillar height: 150.25 mm



# 53941 Easy-Track Pillar Set, Incline



Contents: 14 pillars consisting of:

- · 14 × 04104 (from ref. 53901)
- $\cdot$  4 × 04207 (from ref. 53902)
- · 2 × 04221 (from ref. 53906)
- · 2× 04258 (from ref. 53907)
- · 10× 04272 (from ref. 53943)
- · 10× 04273 (from ref. 53943)
- · 14× 04500 (from ref. 53910)

Including mounting screws

Total pillar height: 63.25 mm - 150.25 mm





53908 Easy-Track

NEW

Dimensions: 16 mm × 16 mm × 72.5 mm



53943 Easy-Track Pillars, Height-Adjustable

Contents: 10 pieces, Including mounting screws

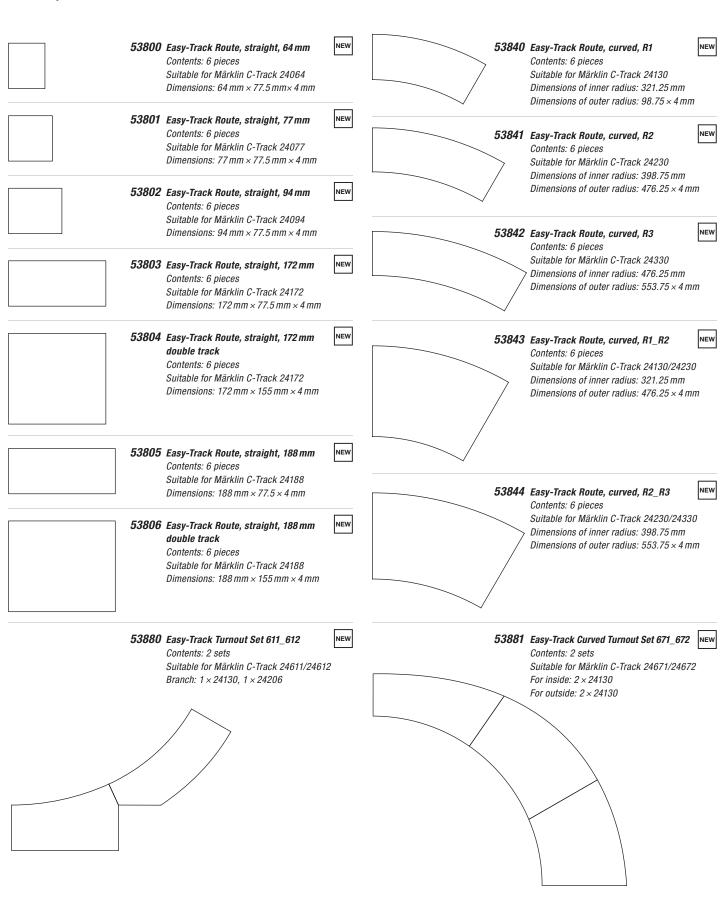
Part number: 04272, 04273 Dimensions: 80 mm - 138 mm

# The Routes - Perfect Geometry

Easy-Track Individual offers you the right routes for all important tracks and points, perfectly tailored to the Märklin®/Trix® C-Track®. The width of the routes, which is specially adapted to the track geometry of the C-Track®, is 77.5 mm for single-track routes; the double-track routes are 155 mm.

The turnout sets each contain the routes for two switch combinations. The 'Turnout Set' (ref. 53880) is the solution for routing a branch line with straight points. With the 'Curved Turnout Set' (ref. 53881), a branch line can even be created in tight spaces.

The railway track sets 53800 to 53844 each contain six routes.



# Application Example: Switch Road

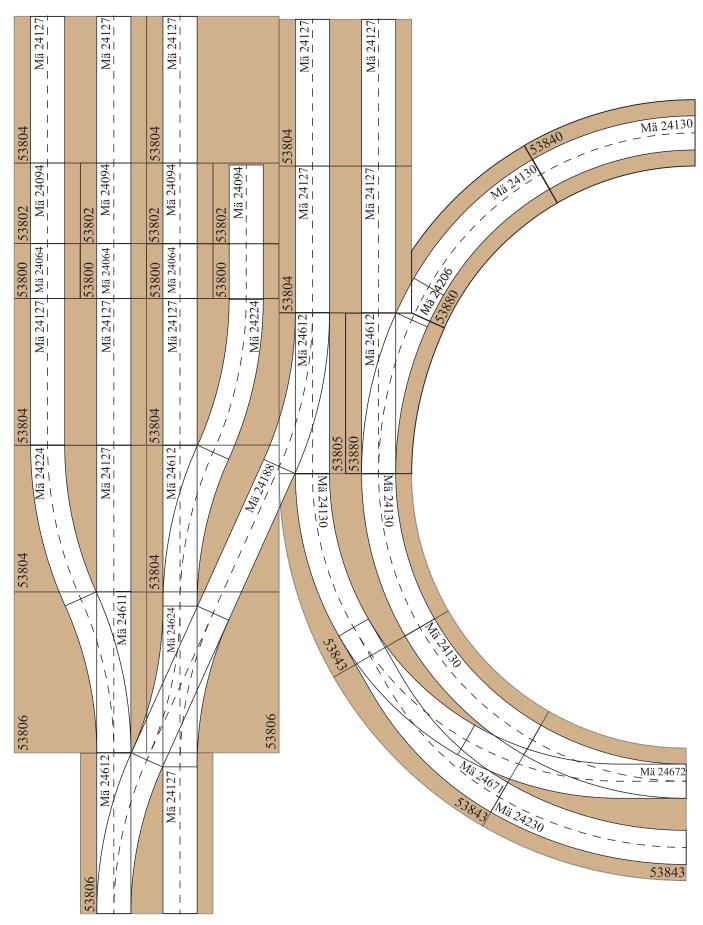
What will immediately become apparent is that even complex station entrances and exits are possible with Easy-Track Individual.

The Double-Track Routes 53804 and 53806 are ideal for complex turnout

The Double-Track Routes 53804 and 53806 are ideal for complex turnout configurations and parallel tracks. If the branch line is not intended to run parallel, Turnout Set 53880 is used, as shown in the illustration.

For C-track curved switches, in addition to the appropriate Curved Turnout Set (ref. 53881), there is also the option of using the 53843 routes. Changing tracks can thus be carried out in a curve on a double-track line without tapering the route.

Expected release: April 2024







# Allegra - Good Things Come in Threes



# NEW Allegra ABB and Arosa - Exclusively at NOCH

Both models are exclusively produced for NOCH as a limited edition.

Since the cooperation between ABB and Stadler Rail began in 2002, Stadler Rail has ordered traction equipment from ABB for more than 1,500 regional trains and over 300 light rail vehicles. ABB Ltd (an abbreviation for Asea Brown Boveri) is a leader in energy and automation technology headquartered in Zurich. The Allegra multiple units are adorned with different prints of ABB advertising at irregular intervals.

The Allegra's railcars with fleet number 3510 show urban high-rises and the middle carriage shows the Swiss mountain landscape.

The model Allegra ABe 8/12 Arosa multiple unit is designed in the style of the 'Arosa Express' with the colours of the Chur-Arosa railway line and was specially produced for NOCH for the Chur–Arosa's 110th anniversary (1914-2024).

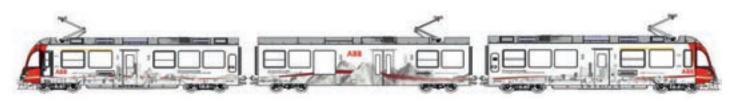
### Allegra 'Anna von Planta'

With a route network of more than 400 km in length, the Rhaetian Railway® is one of the largest private railways in Switzerland and connects world-famous tourist destinations such as St Moritz and Davos. The Allegra has two identical end wagons and a unique low-floor body structure, which enables it to be used to pull passenger trains. It can travel at speeds of 100 km/h, making it an extremely versatile highperformance train. The vehicle concept allows heavy train loads to be transported due to a high continuous output of 2.3 MW.

The new three-part 'Anna von Planta' Allegra with the fleet number 3506 comes in the usual perfect KATO quality to enrich your model railway. Expected release: Spring 2024



# 7074076



7074075

NOCH Ref.	KATO Ref.	Description	Gauge
7074071	10-1273	Allegra ABe 8/12 #3506, 'Anna von Planta' 3-car multiple unit	N
7074075	10-1273A	Allegra ABe 8/12 ABB #3510, 3-car multiple unit Exclusively at NOCH, limited edition	N
7074076	10-1273B	Allegra ABe 8/12 Arosa #3500, three-car multiple unit Exclusively at NOCH, limited edition With kind permission of BEMO Modelleisenbahnen	N
Matching ac	ccessories		
7074888	11-212	Interior Lighting with LEDs, 6-pack	N
7074889	11-211	Interior Lighting with LEDs, single pack	N
7078620	20-852-2	Master-Set M1, Basic Oval Track Set w/ Kato Power Pack	N



7074071

- · Minimum radius: R150
- · Maximum decline: 4 %
- · With dual-voltage system 11kV, 16 2/3Hz AC
- · Equipped with close couplers
- · Alternating operating headlights
- · Interior lighting (optional) with KATO Standard Kit



# Open Panorama Passenger Car – Enjoying Summer in the Fresh Air

The summer breeze in your hair and a clear view are guaranteed in an open scenic carriage. In summer, the open panorama passenger cars run between Davos and Filisur, St Moritz and Tirano, on the Arosa line, and as an adventure train in the Rhine Gorge. Everyone knows and loves them: the yellow open-topped trains.

They are mainly connected to the Bernina Express, but also regular and special trains on the Bernina line and are very popular, since they can be used without additional costs or a reservation.

For a realistic excursion train, we recommend coupling several scenic carriages to the train so that as many interested passengers as possible can take part in the tourist trip.

Expected release: Spring 2024



#### 7074072

#### **Model Features:**

- · Prototype B2101 from group B2096 B2102 from 1990
- · Labeling in German and Romansh
- · Minimum radius: R150
- Close coupling for Glacier Express; includes replacement Arnold coupling

# Bernina Express – Discover Switzerland at a Relaxed Pace

The Bernina Express is a sightseeing train which runs on the Albula and Bernina line between Chur (Switzerland) and Tirano (Italy) and which was recognised as a UNESCO World Heritage Site in 2008.

KATO reissued these carriages after the two sets sold out within a short space of time. The Bernina Express is not just a popular passenger train in the real world; it's also an ideal train for model railways to pass through valleys and mountains. Let your favourite RhB locomotive from the current KATO range pull the carriages through your own personal landscape.

Expected release: Spring 2024



7074056, 7074057



7074061





7024224

7024225

NOCH Ref.	KATO Ref.	Description	Gauge		
7074072	5253-2	Open Panorama Passenger Car B2101	N		
Matching ac	Matching accessories				
7024224	24-224	Passengers (1 figure standing, 5 figures sitting, without legs)	N		
7024225	24-225	Sitting Passengers (without legs)	N		

NOCH Ref.	KATO Ref.	Description	Gauge
7074056	10-1655	'Bernina Express', Basic Set, 3 cars	N
7074057	10-1656	'Bernina Express', Add-On Set, 4 cars	N
Matching acc	essories		
7074061	05250-9	Bernina Express Souvenir Coach Api 1301 Panoramic Coach, incl. straight track	N
7023245	23-245A	Swiss Alpine Station 'Filisur'	N
7074979	23-129	Glacier Express Platform Kit	N
7074888	11-212	Interior Lighting with LEDs, 6-pack	N
7074889	11-211	Interior Lighting with LEDs, single pack	N
7074894	29-353	Function Decoder FR11 for Interior Lighting For Bernina coaches only	N
7078621	20-851	Master-Set M2 Basic Oval and Passing w/ Kato Power Pack	N

- · Add-On Set with Open Panorama Passenger Car B2096
- · Outer dimensions of the carriages: 109.76 mm  $\times$  18 mm  $\times$  24.5 mm
- · Minimum radius: R150
- · Interior lighting options possible with KATO standard LED kit (special reflectors supplied in the carriage pack)
- · Optional expansion possible with Function Decoder FR11
- · Equipped with close couplers (including replacement Arnold couplings)



# NEW RhB Club - The Advertising Loco

The RhB Club was a club membership for railway fans. In 2018, a Ge 4/4 II became an advertising medium for this club to attract members to its benefits. However, the number of members did not develop as the Rhaetian Railway® had hoped, and so the RhB Club closed down in 2022. This model commemorates the club. The original has already been repainted red.

Expected release: Autumn 2024

NOCH Ref.	KATO Ref.	Description	Gauge
7074074	3102-4	Ge 4/4 II #620 'RhB Club', Advertising Loco	N

# Model Features:

- · Minimum radius: R150
- · Equipped with close couplers (including replacement Arnold coupling)

# Train Travel Becomes Something to Relish Available Again: The Gourmino Restaurant Car

In 1929 and 1930, Mitropa procured three restaurant cars for the Rhaetian Railway's® luxury trains. WR 3810-3811 were designed as nostalgic restaurant cars in 1982/83 and fitted with new kitchen equipment for preparing fresh meals. Originally varnished in red, the restaurant car was renovated in 1990 and was given the elegant blue of the Alpine Classic Pullman Express (ACPE).

This restaurant car is perfect for your railway to transport passengers to another time while dining.

Expected release: Autumn 2024

NOCH Ref.	KATO Ref.	Description	Gauge
7074054	5280	WR3811 GOURMINO, Blue, reissue	N



#### Model Features:

- · Minimum radius: R150
- · Table lighting with warm white LEDs
- · Interior includes chairs in a brown colour
- · Equipped with Arnold couplers (including replacement close coupler)

# **NEW Luggage and Bicycles Safely Stowed Away:** The New Heating Luggage Car

The Rhaetian Railway® uses luggage vans with a pantograph in its regional trains to provide additional electricity to the train's heating tube. With the DS4222 Luggage Car, KATO adds another interesting coach that belongs in any RhB passenger train to its range. The pantograph can be extended and retracted manually.

Expected release: Autumn 2024

NOCH Ref.	KATO Ref.	Description	Gauge
7074073	5279-2	Luggage Car, no. DS4222	N



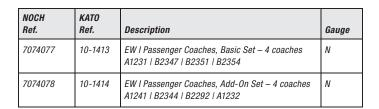
### Model Features:

- · Minimum radius: R150
- · Single carriage, can be combined with numerous RhB locos and carriages
- · Equipped with close couplers (including replacement Arnold coupling)
- · A mobile pantograph

# NEW | EW | Passenger Coaches

The first standard carriages built by FFA and SIG were put into operation at the end of 1963. The stock of EW I grew continuously over a period of around ten years. The last original EW I were taken out of service at the end of 2023. KATO is producing both popular sets with some new wagon numbers for your model railway.

Expected release: Autumn 2024





- · Minimum radius: R150
- · Interior lighting available as an option with KATO Standard LED Kit (not supplied)
- · Equipped with close couplers (including replacement Arnold coupling)







- · Minimum radius: R150
- · Equipped with close couplers (including replacement Arnold couplers)
- · Compatible with the freight cars in the current KATO range (www.kato-unitrack.de)



# NEW Rhaetian Railway® – Freight Transport Transporting Wood and Goods

Transporting freight by rail is popular in Grisons. After the first freight and container series in 2022, KATO is expanding the range with new containers, flat wagons and timber.

The Rhaetian Railway's open, four-axle flat wagons are known as all-rounders and optimal for transporting logs, containers, building materials, machines and much more.

railCare is a young business specialising in transport logistics that has been part of the Coop Group since 2010 and delivers goods from door to door in an environmentally friendly manner throughout Switzerland. With these new items and the freight products from KATO already available on the market, you'll have even greater scope for your Swiss freight transport. Your train can now be equipped with timber transport wagons and the new railCare containers.

Expected release: Autumn 2024

NOCH Ref.	KATO Ref.	Description	Gauge
7074105	10-1891	Stake Wagon (R-w) Timber Transport 4-piece car set, including log load R-w 8375, R-w 8378, R-w 8379, R-w 8380	N
7074106	10-1892	Stake Wagon (R-w) with railCare Containers 4-piece car set, with 8 containers R-w 8381, R-w 8382, R-w 8383, R-w 8384	N
7074107	8203	Stake Wagon (R-w 8385), Unloaded	N
7074108	23-550	Log Load, 3 Stacks of Wood	N



#### Model Features:

- · Minimum radius: R90
- · Lenath: 66 mm
- · 2-part design with motor coach and trailer
- · KATO bell-type armature motor for perfect speed restriction properties
- · Metal pantograph
- · Includes signs and stickers

# The Düwag Tram – My Tram Classic!

Under the label 'My Tram', Düwag trams' universal design suits any region and era. Benefit from the neutral, single-coloured paintwork of the multiple units and trailers and the simple, retro-style design. The trams can be personalised with stickers and integrated into your landscape. Thanks to its compact design, the tram can be used not only on the tram tracks, but also on UNITRACK tracks with small radii.

Expected release: March 2024

NOCH Ref.	KATO Ref.	Description	Gauge
70148061	14-806-1	My Tram Classic Blue, 2-Car Set	N
70148062	14-806-2	My Tram Classic Green, 2-Car Set	N
70148063	14-806-3	My Tram Classic Red, 2-Car Set	N
70148064	14-806-4	My Tram Classic Yellow, 2-Car Set	N



# **EF58 Electric Locomotive**

The EF58 locomotive was built in 1958 and has been used in Osaka for special trains since 1987. There, the EF58 received its brown colour, which was later painted blue in 2015. Since the colour change, the locomotive has been in Kyoto Model Railway Museum.

The model's excellent handling characteristics and realistic details such as its moveable pantographs and operating headlights are impressive!

Already available at your local dealer.



7297977



### 7297978

### Model Features:

- · Minimum radius: R95 mm
- · Front lights in driving direction
- · Compatible with Passenger Cars (NOCH refs. 7297704 / 7297705)
- · Moveable pantographs made of metal

NOCH Ref.	ROKUHAN Ref.	Description	Gauge		
7297977	T039-2	EF58 Electric Locomotive No. 150	Z		
7297978	T039-3	EF58 Electric Locomotive No. 127	Z		
Matching acc	Matching accessories				
7297704	T006-1	JNR 14 Series Passenger Car, blue, 4 pieces	Z		
7297705	T006-2	JNR 14 Series Passenger Car, blue, 2 pieces	Z		

# Z Shorties – For Little Model Railways!

ROKUHAN's Z Shorties offer an ingenious opportunity to utilise the smallest spaces and make your model railway as compact as possible. The idea of the Z Shorty is to use the same chassis with or without a motor and swap the respective housing. Select your desired housing and the corresponding Motor Chassis (NOCH ref. 7297903) or Shorty Chassis (NOCH ref. 7297905) required for operation. The Shorty Chassis serves merely as a base for the respective housing.

Or create your own housing!









7297973

7297974



7297943

# New Housings for Your Z-Gauge Shorties

With the new Z Shorties, ROKUHAN is expanding the shorty range with another four housings.

7297944

You can get the DB Class 491 in the colours Olympic Blue und Gentian Blue. The model for the 491 series was built in 1935 as a single train for tourist trips and was intended to serve as a replacement for buses. The train was in use in the European countries of Germany, Austria, Switzerland, Italy and France.

The EMD F7 is available in attractive Rio Grande and Southern designs. It is a diesel-electric locomotive that was built and put to use in the USA. Both shorties are characterised by a minimum radius of 45 mm and are therefore able to drive along the smallest radii.

Already available at your local dealer.

- · Minimum radius: R45 mm
- · Compatible with Motor Chassis (NOCH refs. 7297903 / 7297904)
- · Compatible with Chassis (NOCH refs. 7297905 / 7297906)
- · Moveable pantographs (on DB Class 491)

NOCH Ref.	ROKUHAN Ref.	Description	Gauge		
7297943	ST015-1	DB Class 491 Housing, Olympic Blue	Z		
7297944	ST015-2	DB Class 491 Housing, Gentian Blue	Z		
7297973	ST012-3	EMD F7 Housing, Rio Grande, 2-Piece Car Set	Z		
7297974	ST012-4	EMD F7 Housing, SOUTHERN, 2-Piece Car Set	Z		
Matching ac	Matching accessories				
7297903	SA001-1	Motor Chassis	Z		
7297904	SA002-1	Shinkansen Motor Chassis	Z		
7297905	SA003-1	Chassis	Z		
7297906	SA004-1	Shinkansen Chassis	Z		
7297907	SA005	Shorty Rerailer	Z		













# **Our Partnerbrands**





# KATO Online-Shop

Here you find all available products and important information.

### KATO News

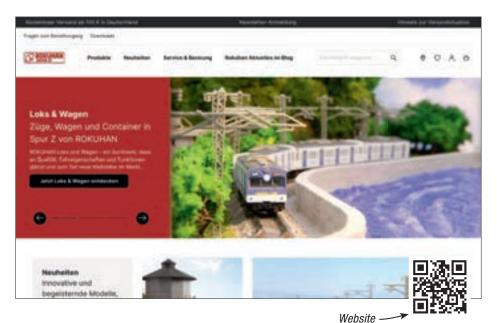
Here you find all news, campaigns and special product posts

www.kato-unitrack.de/kato-aktuelles-im-blog

# Service & Advice

Get here information on KATO track geometry and technical tips

www.kato-unitrack.de/service-beratung





# ROKUHAN Online-Shop

Here you find all available products and important information.

### **ROKUHAN News**

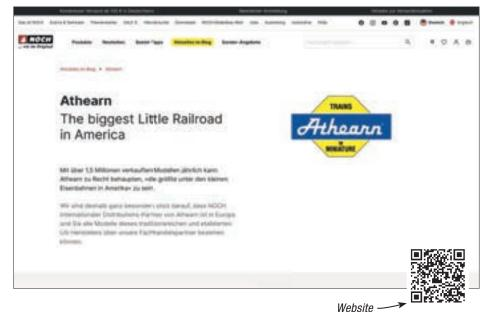
Here you find all news, campaigns and special product posts:

www.rokuhan.de/rokuhan-aktuelles-im-blog/

### Service & Advice

Get here information on ROKUHAN track geometry, application tips, technical data and track plans:

www.rokuhan.de/service-beratung









# New Athearn Models every month: stay up to date!

Athearn's monthly novelties can only be ordered from retailers within a limited period of time. The latest information on the models can be found at:

www.noch.de/das-ist-noch/handelsmarken/ athearn/athearn-updates

Note: Please order your desired model from the dealer of your choice. For Athearn items, we only accept pre-orders within the time period stated in the newsletter.



# Trade Fairs, Events, Seminars and more

You can meet us again at many trade fairs in 2024:



Intermodellbau in Dortmund 18.04. – 21.04.2024



Hobby Fair in Leipzig 20.09. – 22.09.2024



International Model Railway Exhibition in Friedrichshafen 01.11. – 03.11.2024

You can find all trade fairs and many other events online at www.noch.com/service/events-seminars

# **NOCH symbols**



Laser-Cut Products



3D printed product



micro-motion



hand-painted



Colour 3D Print



sustainable packaging

# Gauges

G gauge • scale 1:22.5



1 gauge • scale 1:32



0 gauge • scale 1:43

HO

HO gauge • scale 1:87

.\_ *TT* 

TT gauge • scale 1:120

N

N gauge • scale 1:160

Ζ

Z gauge • scale 1:220

Your NOCH Dealer:



MOCH
... wie im Original

NOCH GmbH & Co. KG Lindauer Straße 49 D-88239 Wangen im Allgäu Tel.: +49 - 75 22 - 97 80-0

Fax: +49 - 75 22 - 97 80-80

E-Mail: info@noch.de www.noch.de · www.noch.com

www.noch.de/facebook

